EvoCharge App Key Features



A licensed electrician should have completed the installation of your EvoCharge charging station. Confirm that your charger is powered on.

1. Downloading EvoCharge App

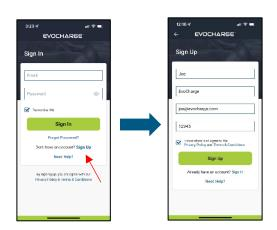
Download the EvoCharge app by scanning the QR code below with your mobile device or searching for "EvoCharge" in the Apple App Store™ (for iPhones) or Google Play™ (for Android phones).





2. Account Setup

To set up an account in the EvoCharge app, select "Sign Up" on the login screen and follow the in-app instructions.

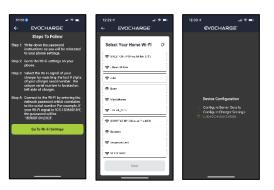


3. Add Charger to Users Account

1. To add a charger to your account login to the app and click on the "Add New Charger" button on the Home screen.



2. Follow the in-app instructions to connect the charger to your local 2.4Ghz Wi-Fi network. If you are unsure if your router is broadcasting a 2.4Ghz signal, check with your router provider.



- 3. The charger will then reboot once all the onboarding steps have been completed. Please be patient, this will take a few minutes.
- 4. Congratulations! You have completed connecting your charger to local Wi-Fi and the EvoCharge app.

EvoCharge App Key Features



Schedule Charging

- Create a charging schedule that will automatically start your charging session
- Save money by scheduling charging during off-peak electric hours when electricity rates are low





Plug and Charge

- When Plug and Charge is turned on your vehicle will automatically start charging whenever it is plugged in
- This feature will disable your set charging schedules, but when Plug and Charge is turned off the schedules will become active again



Remote Start/Stop Charge

 Remotely start and stop a charging session by using the start/stop slider bar





Charging History

- View your previous charging sessions and see how much energy you are using to charge your vehicle
- Use the interactive chart to visualize your charging energy usage



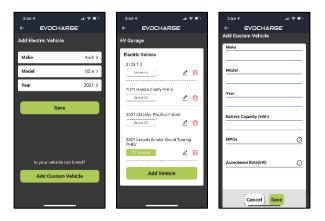


EvoCharge App Key Features



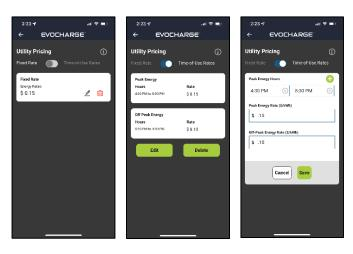
EV Garage

- Select the make, model, and year of your electric vehicle
- If your vehicle is not listed, you can add a custom vehicle with your EV's information



Utility Pricing

- Manually enter your utility information to get estimates on the costs of charging sessions
- Option to set a Fixed Rate or Time-of-Use Rates



Custom Charging

 Ability to start a charging session that will stop at a customized value of kWh's, Miles, or Battery % added





Charger Sharing

- Invite up to 5 other users to share a single charger
- Each user will have access to start charging sessions, schedule charging, and review charging data





evocharge.com | 701047